



COMPARING FODDER PRODUCTION OF MAIZE VARIETIES UNDER VARIED NITROGEN LEVELS

Haseeb AHMAD, Uzair AHMED*, Ikram ULLAH and Hamza MASUD

Department of Agronomy, Faculty of Crop Production Sciences, University of Agriculture, Peshawar-Pakistan e-mail: haseeb@aup.edu.pk; ikram_258@yahoo.com; hamza.masud@aup.edu.pk

*Correspondence: uduzair345@gmail.com

Received: Sep. 20, 2023. Revised: Oct. 29, 2023. Accepted: Nov. 10, 2023. Published online: Jan. 15, 2024

ABSTRACT. Maize (Zea mays L.) plays a significant role as a fodder crop, supporting rural populations and livestock. Unfortunately, in Pakistan, there is a shortage of green fodder due to the unbalanced use of fertiliser and improper selection of maize varieties for fodder production. This research aimed to address the need for quality fodder by studying the effects of nitrogen (N) on new maize varieties, ultimately enhancing livestock production and agricultural sustainability. The experiment took place in the summer of 2022 at the Cereal Crop Research Institute in Pakistan. Adopting an RCB design with three replications, fodder maize varieties (Jalal, Kaptan and Jumbo) were tested with four N levels (0, 100, 150, 200 kg N ha⁻¹) applied during sowing, knee (V4), and silking stages. The data upon analysis revealed that different maize varieties had a significant impact on the studied parameters. Maize varieties affected days to tasselling and silking, with the Jumbo variety recording the longest duration (59 and 62,

respectively). Similar results were observed for days to milking, with the Jumbo variety taking the longest time (80 days). It also recorded a higher leaf number (11.5), leaf area (478 cm⁻²) and leaf area index (3.4). Fresh fodder (67,777 kg ha⁻¹) and dry fodder yield (23,424 kg ha⁻¹) were higher for the Jumbo variety. In terms of N application, tasselling (59) and silking (62) took more days when 150 and 200 kg N ha⁻¹ was applied compared to the control. Compared to the control plots (83 days), 200 kg N delayed the milking stage by 10 days. A higher but statistically similar leaf count, leaf area and leaf area index were recorded with 150 and 200 kg N ha⁻¹. The plant height of maize was also higher, with 150 (196 cm) and 200 kg N ha⁻¹ (202 cm). Lastly, a higher fresh fodder and dry fodder yield was associated with 150 and 200 kg N ha⁻¹. Based on these results, the Jumbo variety, with the application of 150 kg N ha^{-1} , is recommended for cultivation for economic feasibility and to obtain a higher fodder yield of maize.



Cite: Ahmad, H.; Ahmed, U.; Ullah, I.; Masud, H. Comparing fodder production of maize varieties under varied nitrogen levels. *Journal of Applied Life Sciences and Environment* **2023**, 56 (4), 551-562. https://doi.org/10.46909/alse-564116

Keywords: dry fodder yield; fodder maize; fresh fodder yield.

INTRODUCTION

Maize (Zea mays L.), a vital member of the Poaceae family, plays a crucial role as a cereal and fodder crop, supporting the rural population and livestock in Pakistan. It ranks as the third most important cereal crop in the country and second in Khvber Pakhtunkhwa province. In recent years, maize cultivation has expanded to 1418 thousand hectares, with production reaching 8,465 million tonnes, thanks to increased cultivation and improved seed varieties. Maize is highly versatile, serving as food, feed, fodder and industrial raw material and is known for its nutritional value and safety for livestock. It is a high-yielding crop vital for Pakistan's food security, although its vield depends on factors such as nutrients and water availability. Green fodder from maize is especially crucial for sustainable and economical dairy considering farming. the growing population and climate challenges in the region. High-quality fodder is essential for improving animal nutrition. increasing milk production and ensuring the overall health and breeding efficiency of livestock (Naik et al., 2012). Green fodder plays a vital role in impacting dairy nutrition, livestock growth, reproduction and overall productivity (Younas and Yaqoob. 2005). Unfortunately, in Pakistan, there is a significant shortage of green fodder, meeting only a third of livestock's needs. This shortage negatively affects animal performance, particularly in Khyber Pakhtunkhwa province, where the daily provision of green fodder per

animal falls below 2 kg. To promote sustainable dairy farming practices and enhance livestock production, it is crucial to address this shortage and ensure a consistent supply of quality green fodder. This scarcity can be attributed to the prevailing climate change scenario and land limitations (Ahmad et al., 2018). Nitrogen (N) increases rapid growth and improves the vegetative growth of fodder. Nitrogen is crucial for improving fodder digestibility and increasing the N content in maize. Maize is а high-demand crop. particularly for N, as it plays a pivotal role in essential growth processes, photosynthesis, mineral including absorption and water uptake (Li et al., 2018). Inadequate N levels during tasselling and silking stages can significantly reduce maize yield, but the exact N requirement depends on factors such as maize variety, soil type, location and expected yield. Due to the tendency of N to leach and volatilise, it should be applied in split doses (Hu et al., 2021). Nitrogen is a fundamental component of various plant compounds, including proteins, amino acids and vitamins (Yousaf et al., 2021). For a 1-tonne maize yield, the soil should ideally provide 20-25 kg of N (Kitchen et al., 2022). Proper N fertilisation can improve crop growth rate and kernel quality, but insufficient N during the vegetative stage may cause premature maturation and reduced kernel filling (Hammad et al., 2015; Sharifi and Namvar, 2016), leading to stunted crop growth and limited assimilate supply during critical growth stages. The scarcity of N leads to a reduced kernel count and weight. Increasing N fertiliser application with precise timing enhances leaf area, kernels and cobs per plant, ultimately improving yield and fodder palatability. Nitrogen availability influences kernel weight through alterations source-sink in the relationship (Hisse et al., 2019). Crop yield is significantly determined by varietal factors, while improper fertiliser usage, weed management, water supply, and pest and disease pressures negatively impact maize production. The adoption of fodder-producing varieties is essential for maximising production and protecting farmers from risks (La Rovere et al., 2014). Selecting maize cultivars adapted to different climates and suitable for fodder production is a major concern, particularly for small-scale farmers in developing countries who often rely on low-yield crop types vulnerable to drought. heat disease and other stressors. The utilisation of adequate management techniques and the planting of suitable maize varieties that are adapted to local climatic conditions can lead to increased fodder vield (Hamdan et al., 2022a, b). Modern and improved maize varieties are known to produce significantly higher yields, better quality and more consistent results (Dudwal et al., 2021). With proper management techniques and varieties suited to local conditions, vield can be climatic boosted. Moreover, changing climatic conditions have negatively impacted Pakistan's agricultural sector, making it crucial to screen out suitable maize varieties to fulfill fodder demand. In comparison to conventional agriculture, combining a genetically superior variety with sound management practices can enhance crop output, leading to higher fodder yields (Pant et al., 2022). Considering the aforementioned significance, this research strategically aimed to scrutinise the impacts of varying N levels on distinct maize varieties, with a particular focus on determining the optimum N dose and maize variety for fostering optimal fodder production.

MATERIALS AND METHODS

Experimental site and design

The experiment was conducted at the Cereal Crop Research Institute. Pirsabak. Khyber Pakhtunkhwa, Pakistan, in the summer of 2022. The designed following trial was а randomised complete block design (RCBD) with three replications. Three distinct fodder maize varieties. Jalal. Kaptan and Jumbo (a candidate line). were evaluated across four N application levels, namely 0, 100, 150 and 200 kg ha⁻¹. The experiment commenced in the first week of August, with maize crops sown in plots measuring 15 m^2 . To establish a consistent and uniform seedbed, the field underwent initial ploughing using a cultivator, followed by further refinement with a rotavator. The broadcast seeding method was adopted for planting. Seeds were planted at a rate of 80 kg per hectare. Nitrogen fertilisation was administered at three critical stages of development: during sowing, at the knee stage (V4) and at silking. Irrigation was managed throughout the experiment, with an initial round in the first week after sowing and subsequent irrigation scheduled based on the specific requirements of the maize crop. The crop was harvested at the milking stage to ensure the best fodder quality.

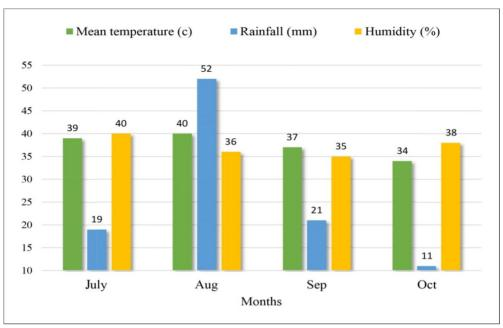




Figure 1 – Weather data for summer 2022 during the maize growing season

Phenological data

Days to emergence were quantified by measuring the time it took from sowing until approximately 75% of the plants within each experimental unit had emerged. Days to tasselling were determined by calculating the number of days between the sowing date and the moment when 75% of the plants within each plot had developed tassels. Similarly, days to silking represented the duration between the sowing date and the day when 75% of the plants within each plot had produced silk. Finally, the days to milking were calculated by tracking the number of days from sowing until the maize cobs reached the milking stage.

Yield and yield-related traits

Emergence m^{-2} data were collected by assessing all seedlings within a $1-m^2$ area at 5 randomly chosen positions within each plot, with the results

averaged for accuracy. The number of leaves per plant was determined at the physiological maturity stage bv randomly selecting five plants within each plot and calculating the average number of leaves per plant. The leaf area cm⁻² was determined by selecting five random leaves and measuring their length and width using a measuring device. The leaf area index (LAI) was calculated using the formula LAI = (Leaf area $plant^{-1}$ / Ground area). Plant height (cm) was measured when the plants reached physiological maturity, with the height of five randomly chosen plants within each experimental unit measured from the soil surface to the apex of the tassel using a metre stick. In terms of yield parameters, both fresh fodder yield (kg ha⁻¹) and dry fodder vield (kg ha⁻¹) were determined. For fresh fodder yield, a 1 m⁻² area was harvested, and the herbage weight was

recorded using a digital scale, which was then converted into kilograms per hectare. Dry fodder yield was obtained by harvesting a 1 m⁻² area and properly sun-drying the herbage for 15 days. The dried herbage weight was measured using a digital scale and converted into kilograms per hectare.

Statistical analysis

The data were analysed statistically using an analysis of variance approach tailored to suit the RCB design of the study. The computed means were subsequently compared utilising the least significant difference (LSD) test at a significance level of 0.05 when the calculated F-values were significant (Jan *et al.*, 2010).

RESULTS

Crop phenology

The data analysis showed that N levels (NL) had no significant impact on days to emergence, but various maize varieties (V) affected the emergence time, with Jalal and Kaptan taking longer (8 days) than Jumbo (7 days). In

terms of tasselling, both NL and V, along with their interaction, played significant roles, with Jumbo having the longest tasselling time (59 days) and Kaptan and Jalal the shortest (53 and 55 days). NLs of 200 and 150 kg ha⁻¹ resulted in the longest tasselling times (59 and 58 days, respectively), while 100 kg ha⁻¹ and the control plots had the shortest times (53 days).

Days to silking were influenced by both NL and V, with Jumbo having the longest silking time (62 days) and Kaptan and Jalal the shortest (56 and 58 days, respectively). The application of 200 and 150 kg N ha⁻¹ led to the longest silking times (62 and 61 days, respectively), while 100 kg N ha⁻¹ and the control plots had the shortest times (56 days).

Regarding days to milking, Jumbo took the most time (80 days), followed by Kaptan (77) and Jalal (75), and 200 kg N ha⁻¹ resulted in the longest milking time (83), followed by 150 kg N ha⁻¹ (79), 100 kg N ha⁻¹ (74) and control plots (73), as shown in *Table 2*.

 Table 1 – Days to emergence, tasselling, silking, milking, emergence (m²) and leaves per plant as affected by variety and nitrogen level

| Treatments | Days to emergence | Days to tasselling | Days to silking | Days to milking | Emergence (m ²) | Leaves per plant | | | |
|---------------------------|-----------------------|-----------------------|--------------------|--------------------|--------------------------------|---------------------|--|--|--|
| Varieties | | | | | | | | | |
| Jalal | 8 ^a | 55 ^b | 58 ^b | 75 ^c | 22 ^c | 10.2 ^c | | | |
| Kaptan | 8 ^a | 53 ^b | 56 ^b | 77 ^b | 26 ^b | 10.7 ^b | | | |
| Jumbo | 7 ^b | 59 ^a | 62 ^a | 80ª | 28ª | 11.5 ^a | | | |
| LSD(0.05) | 1 | 2.15 | 1.89 | 1.26 | 4.58 | 0.37 | | | |
| Nitrogen levels (kg ha⁻¹) | | | | | | | | | |
| 0 | 8 | 53 ^b | 56 ^b | 73 ^c | 26 | 10 ^c | | | |
| 100 | 8 | 53 ^b | 56 ^b | 74 ^c | 27 | 10.6 ^b | | | |
| 150 | 8 | 58 ^a | 61 ^a | 79 ^b | 26 | 11.3 ^a | | | |
| 200 | 8 | 59 ^a | 62 ^a | 83ª | 23 | 11.3ª | | | |
| LSD(0.05) | ns | 2.49 | 2.19 | 1.46 | ns | 0.42 | | | |
| V×NL interaction | ns | ** | ** | ** | ns | ns | | | |

*** = very highly significant at P \leq 0.05, ** = highly significant at P \leq 0.05 and * = significant at P \leq 0.05

Yield and yield attributes

The data analysis revealed that NL had no significant effect on maize emergence m^{-2} and the interaction between NL and maize varieties (V) also showed no significant impact (*Table 2*). However, maize varieties significantly influenced emergence m^{-2} , with Jumbo displaying the highest emergence (28), followed by Kaptan (26) and Jalal (22). When it came to leaves per plant, both NL and varieties had a significant impact, but their interaction was not significant.

Among the varieties, Jumbo recorded the highest leaf count (11.5), followed by Kaptan (10.7) and Jalal (10.2). Among NLs, 200 and 150 kg ha⁻¹ resulted in more leaves per plant (11.3 each), followed by 100 kg ha⁻¹ (10.6), while the control plots had the fewest leaves per plant (10). Leaf area per plant was profoundly affected by both NL and V, with the Jumbo variety exhibiting the largest leaf area (478), followed by Kaptan (421) and Jalal (371).

Among the NLs, 200 and 150 kg ha^{-1} resulted in the greatest leaf area per plant (453 and 450, respectively), while 100 kg N ha^{-1} (402) and control plots (387) had smaller leaf areas. In terms of leaf area index, Jumbo had the highest leaf area index (3.4), while Kaptan and Jalal had lower values (2.7 and 3, respectively). The application of 200 and 150 kg N ha^{-1} resulted in the highest leaf area index (3.4 and 3.6, respectively), while 100 kg N ha^{-1} (2.8) and control plots (2.3) had lower values.

Plant height was significantly affected by both NL and V, with the Jumbo variety reaching the tallest height (221 cm), followed by Kaptan (176 cm) and Jalal (175 cm). The application of 200 and 150 kg N ha⁻¹ led to taller plants (202 cm and 196 cm, respectively), while 100 kg N ha⁻¹ (188 cm) and control plots (177 cm) had shorter plants. Both NLs and maize varieties significantly influenced fresh fodder yield, and their interactions also played a significant role.

The Jumbo variety yielded the highest fresh fodder (67,777 kg ha⁻¹), trailed by Kaptan (64,646 kg ha⁻¹) and Jalal (62,423 kg ha⁻¹). Regarding NLs, the application of 200 and 150 kg N ha⁻¹ resulted in the highest fresh fodder yields (71,801 and 71,057 kg ha⁻¹, respectively), followed by 100 kg ha⁻¹ (61,760 kg ha⁻¹) and control plots (55,177 kg ha⁻¹).

The interaction indicated that fresh fodder vield increased across all varieties as the NLs increased from 0 to 200 kg N ha⁻¹. Similarly, both NL and V had a positive impact on dry fodder yield, with a significant interaction effect. Jumbo had the highest dry fodder yield $(23,424 \text{ kg ha}^{-1})$, followed by Kaptan $(20,342 \text{ kg } \text{ha}^{-1})$ and Jalal (17,321 kg ha⁻¹). Concerning NLs, applying 200 and 150 kg N ha⁻¹ resulted in the highest dry fodder yields (26,201 and 26,151 kg ha⁻¹, respectively), compared to 100 kg ha^{-1} (16,567 kg ha^{-1}) and the control plots (12.529 kg ha^{-1}).

DISCUSSION

The experimental findings regarding maize growth and yield under varying NLs for fodder production revealed some key points. NLs had no significant impact on maize emergence time or emergence m^{-2} , but different

Comparing fodder production of maize varieties under varied nitrogen levels

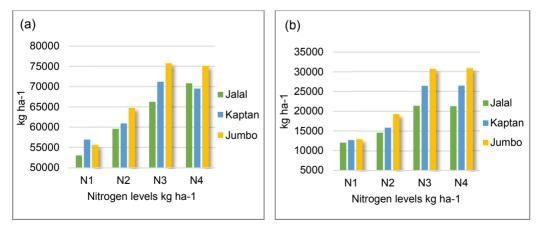
maize varieties showed variations in the days to emergence and emergence m^{-2} . In contrast to our findings, Szabó *et al.* (2023) found that N fertiliser influenced maize emergence time. However, Hammad *et al.* (2022) found that the time taken for maize to emerge was significantly influenced by the exposure of the crop to various temperatures but not by NL. Tasselling and silking stages were influenced by both NL and maize

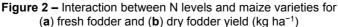
varieties, with the Jumbo variety taking 6 and 4 more days for tasselling compared to Kaptan and Jalal varieties, respectively, and similar variations were noted in silking. This aligns with Azam *et al.* (2007), who observed differences in tasselling and silking days among maize varieties. Sher *et al.* (2012) stated that the inheritance of days to tasselling and silking was operated by non-additive gene action.

| Table 2 – Leaf area, leaf area index, plant height, fresh fodder yield |
|---|
| and dry fodder yield as affected by varieties and different nitrogen levels |

| | | | - | - | | | | | | |
|---------------------------|--------------------|--------------------|----------------------|--|-------------------------------|--|--|--|--|--|
| Treatments | Leaf area (cm2) | Leaf area index | Plant height (cm) | Fresh fodder yield (kg ha ⁻¹) | Dry fodder yield (kg ha⁻¹) | | | | | |
| Varieties | | | | | | | | | | |
| Jalal | 371° | 3.0 ^b | 175 ^b | 62423 ^c | 17321° | | | | | |
| Kaptan | 421 ^b | 2.7 ^b | 176 ^b | 64646 ^b | 20342 ^b | | | | | |
| Jumbo | 476 ^a | 3.4 ^a | 221ª | 67777 ^a | 23424 ^a | | | | | |
| LSD(0.05) | 39 | 0.46 | 6 | 1527 | 291 | | | | | |
| Nitrogen levels (kg ha⁻¹) | | | | | | | | | | |
| 0 | 387 ^b | 2.3 ^c | 177° | 55177° | 12529° | | | | | |
| 100 | 402 ^b | 2.8 ^b | 188 ^b | 61760 ^b | 16567 ^b | | | | | |
| 150 | 450 ^a | 3.6 ^a | 196ª | 71057 ^a | 26151ª | | | | | |
| 200 | 453 ^a | 3.4 ^a | 202ª | 71801 ^a | 26201ª | | | | | |
| LSD(0.05) | 45 | 0.42 | 7.5 | 1763 | 336 | | | | | |
| VxNL interaction | *** | ns | ** | ** | *** | | | | | |

*** = very highly significant at P \leq 0.05, ** = highly significant at P \leq 0.05 and * = significant at P \leq 0.05





Furthermore, higher NLs (150 and 200 kg N ha⁻¹) resulted in taking more days for tasselling compared to the control plots, a finding consistent with Adhikari *et al.* (2021), who also noted the impact of NLs on tasselling and silking. In contrast, Dawadi and Sah (2012) reported a reduction in silking days, with an increase in N concentration from 120 to 200 kg N ha⁻¹.

Application of 200 kg N ha⁻¹ delayed the days to milking for all varieties compared to control plots that reached the milking stage 10 days earlier. This aligns with the findings of Liu *et al.* (2020), who observed that increasing NLs could delay days to milking and, hence, maturity.

The Jumbo variety took 5 more days to reach milking compared to Jalal, consistent with Shrestha *et al.* (2016), who also noted variations in milking days among maize varieties. Maximum plant height was achieved with 200 kg N ha⁻¹, which is in line with Amin (2011), who reported increased plant height with higher N rates.

The Jumbo variety exhibited taller plants compared to other varieties, similar to the findings of Njodi *et al.* (2019), who observed varying plant heights among maize varieties at different growth stages.

Additionally, both NLs and varieties significantly influenced leaf number, leaf area per plant and leaf area index. Consistently, the Jumbo variety exhibited the highest values across these parameters, with variations in leaf number attributed to genetic makeup (Liu *et al.*, 2020).

Leaf area and leaf area index also showed variations among maize varieties, as observed by Orebo *et al.* (2021) and Raza *et al.* (2021), who stated that the environmental conditions and the genetic makeup of the crop variety had a huge impact on crop morphology.

Higher levels of N, particularly 150 and 200 kg N ha⁻¹, significantly increased leaf-related parameters, as N can impact photosynthesis rates per leaf area, primarily enhancing the leaf area per plant and consequently leading to a higher leaf area index. This aligns with the findings of Zhang *et al.* (2014) and Imran *et al.* (2015), who reported that increased NLs could boost leaf count, leaf area and leaf area index in maize.

Another study by Imran *et al.* (2015) found that NLs had a significant effect on leaf area index, with the application of N at a rate of 210 kg N ha^{-1} , producing the maximum leaf area index, which was statistically at par with 180 and 150 kg N ha^{-1} .

Additionally, both fresh fodder vield and dry fodder vield were significantly influenced by NLs and maize varieties, with the Jumbo variety highest. consistently vielding the followed by Jalal and Kaptan. Genetic diversity likely contributed to these differences, as found by Basit et al. (2018), who noted variations in yield parameters among maize varieties. Among NLs, 150 and 200 kg N ha⁻¹ outperformed the other treatments, recording 23% and 52% more fresh and fodder vields. respectively. drv compared to the control plots.

This increase in yield with higher N application can be attributed to the more efficient utilisation of N and other environmental resources by maize crops, ultimately leading to greater biomass production. The increase in fresh fodder yield with higher NLs can be attributed to improvements in plant height and the number of leaves per plant, in line with the findings by Ullah *et al.* (2015).

Similar results were reported by Aslam *et al.* (2011) and Khan *et al.* (2014a, b), who found that the highest maize fresh and dry fodder yields were achieved with the application of the highest N doses.

CONCLUSIONS

From the findings of our experiment, it is clear that N is indeed a non-replaceable component that plays a crucial role in the growth and development of maize crops.

We concluded that various NLs significantly impacted the growth and yield-related traits of fodder maize. Taller plants and higher fresh fodder and dry fodder yields were obtained at 150 and 200 kg N ha⁻¹, which were statistically at par with each other.

In addition to NLs, introducing new and developed maize varieties is crucial for meeting the increasing demands of fodder.

The comparison of fodder maize varieties revealed significant results. The highest emergence, plant height, days to milking, fresh yield and dry fodder yield were obtained for the Jumbo variety compared to the Kaptan and Jalal varieties.

Overall, the Jumbo variety, along with 150 and 200 kg N ha^{-1} resulted in the highest fodder yield and its related attributes.

Author Contributions: Conceptualisation HA, UA, IU, HM, methodology HA, UA, analysis HA, UA, investigation HA, UA, IU, resources HA, UA, IU, HM, data curation UA, IU, HM, writing HA, UA, review HA, UA, supervision UA, HM. All authors declare that they have read and approved the publication of the manuscript in the present form.

Acknowledgements: We sincerely appreciate the study participants for their contributions in improving and help preparing the manuscript.

Funding: No special funding or resources were provided for this research.

Conflicts of Interest: Authors declare no conflict of interest.

REFERENCES

- Adhikari, K.; Bhandari, S.; Aryal, K.; Mahato, M.; Shrestha, J. Effect of different levels of nitrogen on growth and yield of hybrid maize (*Zea mays* L.) varieties. *Journal of Agriculture* and natural Resource. 2021, 4, 48-62. https://doi.org/10.3126/janr.v4i2.33656
- Ahmad, S.; Khan, A.; Kamran, M.; Ahmad, I.; Ali, S.; Fahad, S. Response of maize cultivars to various nitrogen levels. *European Experimental Biology*. **2018**, 8, 1-4. <u>https://doi.org/10.21767/2248-</u> 9215.100043
- Amin, M.E. Effect of different nitrogen sources on growth, yield and quality of fodder maize (*Zea mays* L.). *Journal of the Saudi Society of Agriculture Science.* 2011, 10, 17-23. <u>https://doi.org/10.1016/j.jssas.2010.06.</u> 003
- Aslam, M.; Iqbal, A.; Zamir, M.I.; Mubeen, M.; Amin, M. Effect of different nitrogen levels and seed rates on yield and quality of maize fodder. *Crop and Environment*. 2011, 2, 47-51.

- Azam, S.; Ali, M.; Amin, M.; Bibi S.; Arif,
 M. Effect of plant population on maize hybrids. *Journal of Agriculture and Biological Science*. 2007, 2, 104-111.
- Basit, A.; Khaliq, A.; Pervez, A.; Hayat,
 S.; Akhtar, M.S. Assessment of maize varieties for forage yield and quality. *Journal of Plant Breeding and Genetics*. 2018, 6, 09-14. https://doi.org/10.33687/pbg.006.01.25
- Dawadi, D.R.; Sah, S.K. Growth and Yield of Hybrid Maize (*Zea mays* L.) in Relation to Planting Density and Nitrogen Levels during Winter Season in Nepal. *Tropical Agriculture research.* 2012, 23, 218-227.
- Dudwal, M.; Singh, R.P.; Verma, B.C.; Choudhary, B.C. Effects of Different Maize–Soybean Intercropping Patterns on Yield Attributes, Yield and B: C Ratio. International Journal of Plant & Soil Science. 2021, 33, 51-58. https://doi.org/10.9734/ijpss/2021/v33i 1230486
- Hamdan, M.F.; Karlson, C.K.S.; Teoh, E.Y.; Lau, S.; Khalid, N. Genome Editing for Sustainable Crop Improvement and Mitigation of Biotic and Abiotic Stresses. *Plants.* 2022a, 11, 2625. https://doi.org/10.3390/plants11192625
- Hammad, H.M.; Chawla, M.S.; Jawad,
 R.; Alhuqail, A.; Bakhat, H.F.;
 Farhad, W.; Fahad, S. Evaluating the impact of nitrogen application on growth and productivity of maize under control conditions. *Frontiers in Plant Science*. 2022b, 13, 1402. https://doi.org/10.3389/fpls.2022.8854
 79
- Hisse, I.R.; D'Andrea, K.E.; Otegui, M.E. Source-sink relations and kernel weight in maize inbred lines and hybrids: Responses to contrasting nitrogen supply levels. *Field Crops Research.* 2019, 230, 151-159.

https://doi.org/10.1016/j.fcr.2018.10.01

- Hu, C.; Sadras, V.O.; Lu, G.; Zhang, P.; Han, Y.; Liu, L.; Zhang, S. A global meta-analysis of split nitrogen application for improved wheat yield and grain protein content. *Soil and Tillage Research*. 2021, 213, 105111. https://doi.org/10.1016/j.still.2021.105 111
- Imran, S., Arif, M.; Khan, A.; Khan, M. A.; Shah, W.; Latif, A. Effect of nitrogen levels and plant population on yield and yield components of maize. *Advances in Crop Science and Technology*. 2015, 3, 1-7.
- Jan, M.T.; Khan, J.; Khan, A.; Arif, M. Shafi, M.; Nullah, N. Wheat nitrogen indices response to nitrogen source and application time. *Pakistan Journal of botany*. 2010, 42, 4267-4279.
- Khan, A.; Munsif, F.; Akhtar, K.; Afridi, M.Z.; Ahmad, Z.; Fahad, S.; Din, S. Response of fodder maize to various levels of nitrogen and phosphorus. *American Journal of Plant Science*. 2014a, 14. http://dx.doi.org/10.4236/ajps.2014.51 5246
- Khan, F.; Khan, S.; Fahad, S.; Faisal, S.; Hussain, S.; Ali, S.; Ali, A. Effect of different levels of nitrogen and phosphorus on the phenology and yield of maize varieties. *American journal of Plant Science*. 2014b, 48, 16-21. <u>http://dx.doi.org/10.4236/ajps.2014.51</u> 7272
- Kitchen, N.R.; Ransom, C.J.; Schepers, J.S.; Hatfield, J.L.; Massey, R.; Drummond, S.T. A new perspective when examining maize fertilizer nitrogen use efficiency incrementally. *Plos one.* **2022** 17, e0267215. <u>https://doi.org/10.1371/journal.pone.02</u> <u>67215</u>
- La Rovere, R.T.; Abdoulaye, G.; Kostandini, Z.; Guo, W.; Mwangi, J.; MacRobert Dixon, J. Economic,

Comparing fodder production of maize varieties under varied nitrogen levels

production, and poverty impacts of investing in maize tolerant to drought in Africa: an ex-ante assessment. *The Journal of Developing Areas*. **2014**, 48, 199-225.

https://doi.org/10.1353/jda.2014.0016

- Li, Y.H.; Tao, B.; Zhang, S.; Huang, Wang, P. Timing of water deficit limits maize kernel setting in association with changes in the sourceflow-sink relationship. *Frontiers in plant science.* 2018, 1326. <u>https://doi.org/10.3389/fpls.2018.0132</u> 6
- Liu, W.; Ming, B.; Xie, R.; Liu, G.; Wang, K.; Yang, Y.; Li, S. Change in maize final leaf numbers and its effects on biomass and grain yield across China. *Agriculture*. **2020**, 10, 411. https://doi.org/10.3390/agriculture1009 0411
- Naik, P.; Dhuri, R.; Swain, B.; Singh, N. Nutrient changes with the growth of hydroponics fodder maize. *Indian Journal of Animal Nutrition*. 2012, 29, 161-163.
- Njodi, M.; Toungos, M.D.; Babayola, M.; Kashim, H. Studies on increased plant population of different varieties of maize (Zea mays L) in Yola and Mubi, Adamawa State, Nigeria. *International Journal of Research -GRANTHAALAYAH*. 2019, 7, 14-36. https://doi.org/10.29121/granthaalayah. v7.i4.2019.931
- Orebo, D.; Shanka D.; Hadaro, H. Maize (Zea mays L.) yield response to the effect of blended fertilizer and varieties under supplemental irrigation at Hadero Zuria Kebele, southern Ethiopia. *Heliyon.* 2021, 7, 11-29. <u>https://doi.org/10.1016/j.heliyon.2021.</u> <u>e07697</u>
- Pant, S.R.; Ghimire, R.P.K.C.; Upreti, S. Growth and yield of different oat (Avena sativa) varieties in Lalitpur district of Nepal. Journal of Agriculture and Natural Resources.

2022, 5, 34-39. https://doi.org/10.3126/janr.v5i1.50394

- Raza, M.A.; Cui, L.; Khan, I.; Din, A.M.U.; Chen, G.; Ansar, M.; Yang, W. Compact maize canopy improves radiation use efficiency and grain yield of maize/soybean relay inter cropping system. *Environmental Science and Pollution Research*. 2021, 28, 41135-41148. https://doi.org/10.1007/s11356-021-13541-1
- Sher, H.; Iqbal, M.; Khan, K. Genetic analysis of maturity and flowering characteristics in maize (*Zea mays* L.). *Asian Pacific Journal of Tropical Biomedicine*. 2012, 2, 621-626. <u>https://doi:10.4172/2329-8863.1000170</u>
- Shrestha, U.; Amgain, L.P.; Karki, T.T.B.; Dahal, K.R.; Shrestha, J. Effect of sowing dates and maize cultivars in growth and yield of maize along with their agro-climatic indices in Nawalparasi, Nepal. Journal of Agriculture research. 2016, 3, 57-62.
- Sharifi, R.S.; Namvar, A. Effects of time and rate of nitrogen application on phenology and some agronomical traits of maize (*Zea mays L.*). *Biologija*. 2014, 62.

http://dx.doi.org/10.6001/biologija.v62 i1.3288

- Szabó, A.; Széles, A.; Illés, A.; Bojtor, C.; Mousavi, S.M.N.; Radócz, L.; Nagy, J. Effect of different nitrogen supply on maize emergence dynamics, evaluation of yield parameters of different hybrids in long-term field experiments. *Agronomy*. 2014, 12, 284. https://doi.org/10.3390/agronomy1202 0284
- Younas, M.; Yaqoob, M. Feed resources of livestock in the Punjab, Pakistan. Livestock research for rural development. 2014, 17,11.
- Ullah, M.; Khakwani, I.A.; Sadiq, A.; Awan, M.; Munir, I.; Ghazanfarullah, M. Effects of nitrogen fertilization

rates on growth, quality and economic return of fodder maize (*Zea mays* L.). Sarhad. *Journal of Agriculture*. **2015**, 31, 45-52.

Yousaf, M.; Bashir, S.; Raza, H.; Shah, A.N.; Iqbal, J.; Arif, M.; Hu, C. Role of nitrogen and magnesium for growth, yield and nutritional quality of radish. *Saudi Journal of Biological Sciences*. 2021, 28, 3021-3030. https://doi.org/10.1016/j.sjbs.2021.02.0 43

Zhang, X.; Huang, G.; Zhao, Q. Differences in maize physiological characteristics, nitrogen accumulation and yield under different cropping patterns and nitrogen levels. *Chilean journal of Agriculture research.* 2014, 74, 326-332.

http://dx.doi.org/10.4067/S0718-58392014000300011

Academic Editor: Dr. Mihaela Roșca

Publisher Note: Regarding jurisdictional assertions in published maps and institutional affiliations ALSE maintain neutrality.



© 2023 by the authors; licensee Journal of Applied Life Sciences and Environment, Iasi, Romania. This article is an open access article distributed under the terms and conditions of the Creative Commons Attribution License (http://creativecommons.org/licenses/by/4.0).